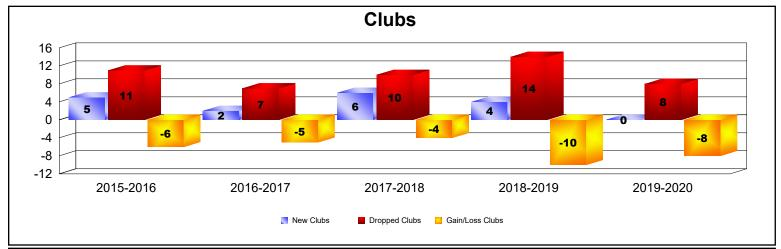
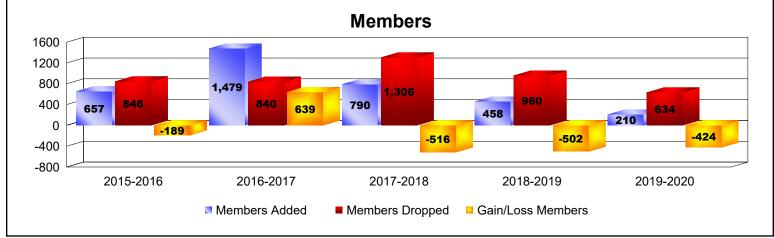
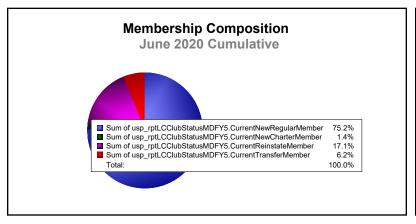
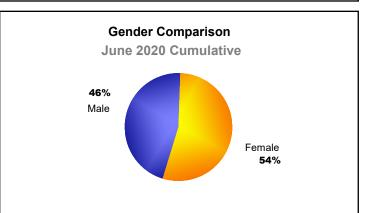
Multiple District F

Year	New Clubs	Dropped Clubs	Gain/ Loss Clubs	New Members	Charter Members	Reinstate Members	Transfer Members	Total Member Added	Total Members Dropped	Gain/ Loss Members
2015-2016	5	11	-6	458	132	56	11	657	846	-189
2016-2017	2	7	-5	1,319	74	73	13	1,479	840	639
2017-2018	6	10	-4	477	198	103	12	790	1,306	-516
2018-2019	4	14	-10	263	106	79	10	458	960	-502
2019-2020	0	8	-8	158	3	36	13	210	634	-424
Average	3	10	-7	535	103	69	12	719	917	-198









MBR0065 Page 1 of 1 9/9/2020 2:55:56AM